

PURCHASING DEPARTMENT

October 6, 2023

Addendum #1

IFB 50018-240018 **Residential Halls Roof Replacements**

Additional Information:

ITEM 1: Drawings for the Buildings are attached.

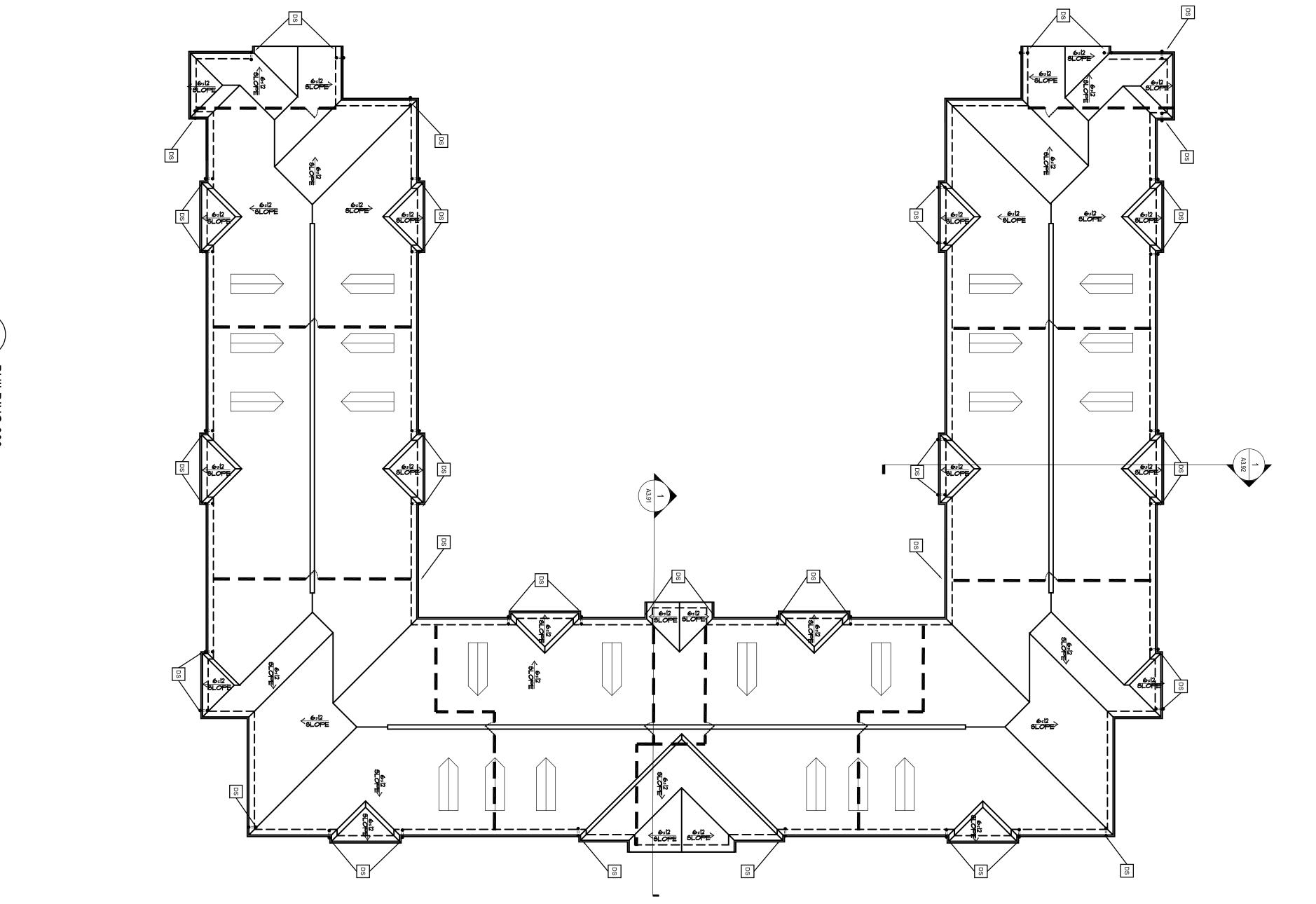
900 is Bowan Hall **800B is Wheatley Hall**

Erin Walker Acting Purchasing Director Grambling State University NOTE: PLEASE SIGN AND DATE AND RETURN WITH BID:

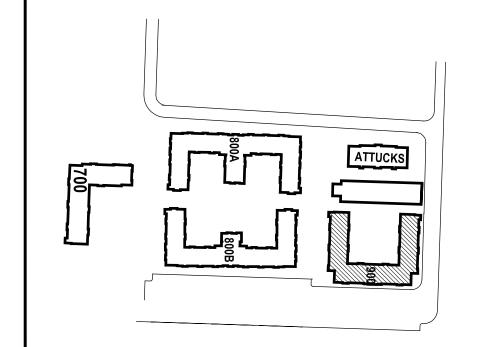
SIGN_____DATE_____

403 Main Street, GSU Box 4269, Grambling, Louisiana 71245 | Telephone: (318) 274-3280 · Fax: (318) 274-3290 · www.gram.edu

7. \	
<u> </u>	
c∕∆1	
0 2 2 2	
5++02.	
n 201	
00 	
1. 34nr	
n,+⊅wr	



A1.96 BUILDING 900 ROOF PLAN



SITE KEY

ROOF PLAN LEGEND

SLOPE

DS

- ROOF PLAN NOTES
 PROVIDE VALLEY FLASHING WHERE ROOF PITCHES CHANGE & WHERE ROOF INTERSECTS VERTICAL SURFACES.
 VERIFY ALL MECHANICAL UNIT LOCATIONS WITH MECHANICAL DRAWINGS.
- ω ALL ROOF ASSEMBLIES ARE TO MEET R-30 MIN.
- PROVIDE HARDI SOFFIT AT BALCONIES, TYPICAL

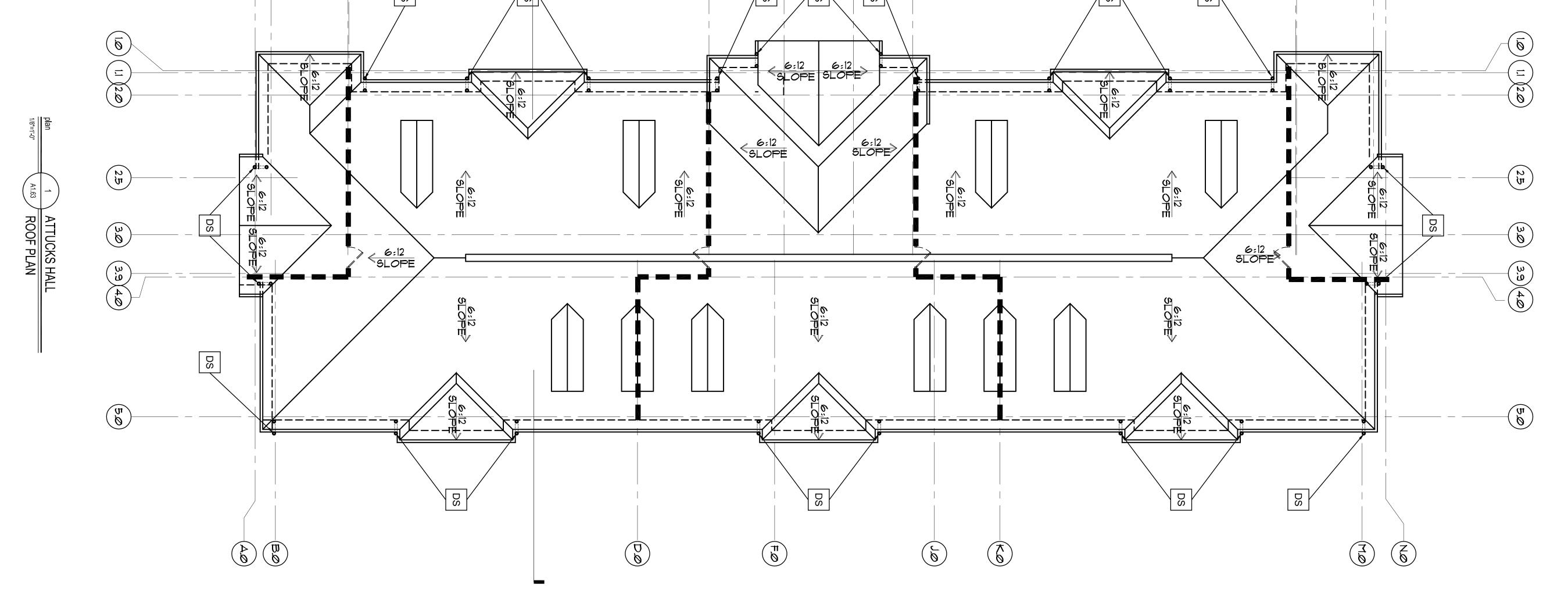
4

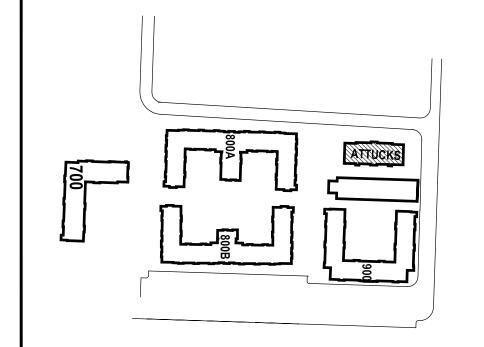
- С VERIFY PENETRATION LOCATIONS WITH PLUMBING AND MECHANICAL DRAWINGS. ALL PENETRATIONS MUST COMPLY WITH UL DETAILS LOCATED WITHIN THIS SET.
- თ DORMERS ARE CENTERED OVER TOP FLOOR WINDOWS OR EQUALLY SPACED BETWEEN WINDOWS UNLESS OTHERWISE NOTED.
- 7 PROVIDE CONTINUOUS VENTED "HARDI SOFFIT" AT EAVES, SEE SPECIFICATIONS FOR MORE INFO.
- ★ FOR ROOF FRAMING INFORMATION SEE STRUCTURAL DRAWINGS

	DTES FLASHING WHERE STANGE & WHERE ECTS VERTICAL MECHANICAL UNIT I MECHANICAL PENETRATIONS AND MECHANICAL PENETRATIONS MUST DETAILS LOCATED SOR EQUALLY IN WINDOWS UNLESS ED. UDUUS VENTED TOR MORE INFO.	ND INDICATES ROOF PITCH INDICATES ROOF RIDGE VENT DRAFTSTOP W/ACCESS DOOR INDICATES DOWNSPOUT
The drawing, cs on instrument of service, a shell remain the proporty of the Architects and shell not be reproduced, published or used in ony way without the permission of the Architect. Structure to the Architect.	Niles Bolton Associate Solution Solution	

RELEASED FOR CONSTRUCTION.

Z:\ARCH07\107082\10_Docs\A1_63.dwg Plotted: Jun 26, 2018 – 10:10am by ste			
	A3.61		





SITE KEY

- ★ FOR ROOF FRAMING INFORMATION SEE STRUCTURAL DRAWINGS

	INDICATES ROOF PITCH INDICATES ROOF RIDGE VENT DRAFTSTOP W/ACCESS DOOR DRAFTSTOP W/ACCESS DOOR DRAFTSTOP W/ACCESS DOOR FLASHING WHERE CTS VERTICAL INDICATES DOWNSPOUT HANGE & WHERE CTS VERTICAL INDICATIONS WHERE CTS VERTICAL INDICATIONS VERTICAL INDICATIONS AND MECHANICAL INDICATED OVER TOP SOFFIT AT CAL INDICATED OVER TOP SOFFIT AT CAL INDICATES INFO.
The function of the instrument of services and shaft near the reproduced ends of the Architest and shaft near the reproduced ends of the	Image: Second state of the second s

თ

DORMERS ARE CENTERED OVER TOP FLOOR WINDOWS OR EQUALLY SPACED BETWEEN WINDOWS UNLESS OTHERWISE NOTED.

7

PROVIDE CONTINUOUS VENTED "HARDI SOFFIT" AT EAVES, SEE SPECIFICATIONS FOR MORE INFO.

С

VERIFY PENETRATION LOCATIONS WITH PLUMBING AND MECHANICAL DRAWINGS. ALL PENETRATIONS MUST COMPLY WITH UL DETAILS LOCATED WITHIN THIS SET.

4

PROVIDE HARDI SOFFIT AT BALCONIES, TYPICAL

ယ

ALL ROOF ASSEMBLIES ARE TO MEET R-30 MIN.

 \sim

VERIFY ALL MECHANICAL UNIT LOCATIONS WITH MECHANICAL DRAWINGS.

ROOF PLAN NOTES 1 PROVIDE VALLEY FLASHING WHERE ROOF PITCHES CHANGE & WHERE ROOF INTERSECTS VERTICAL SURFACES.

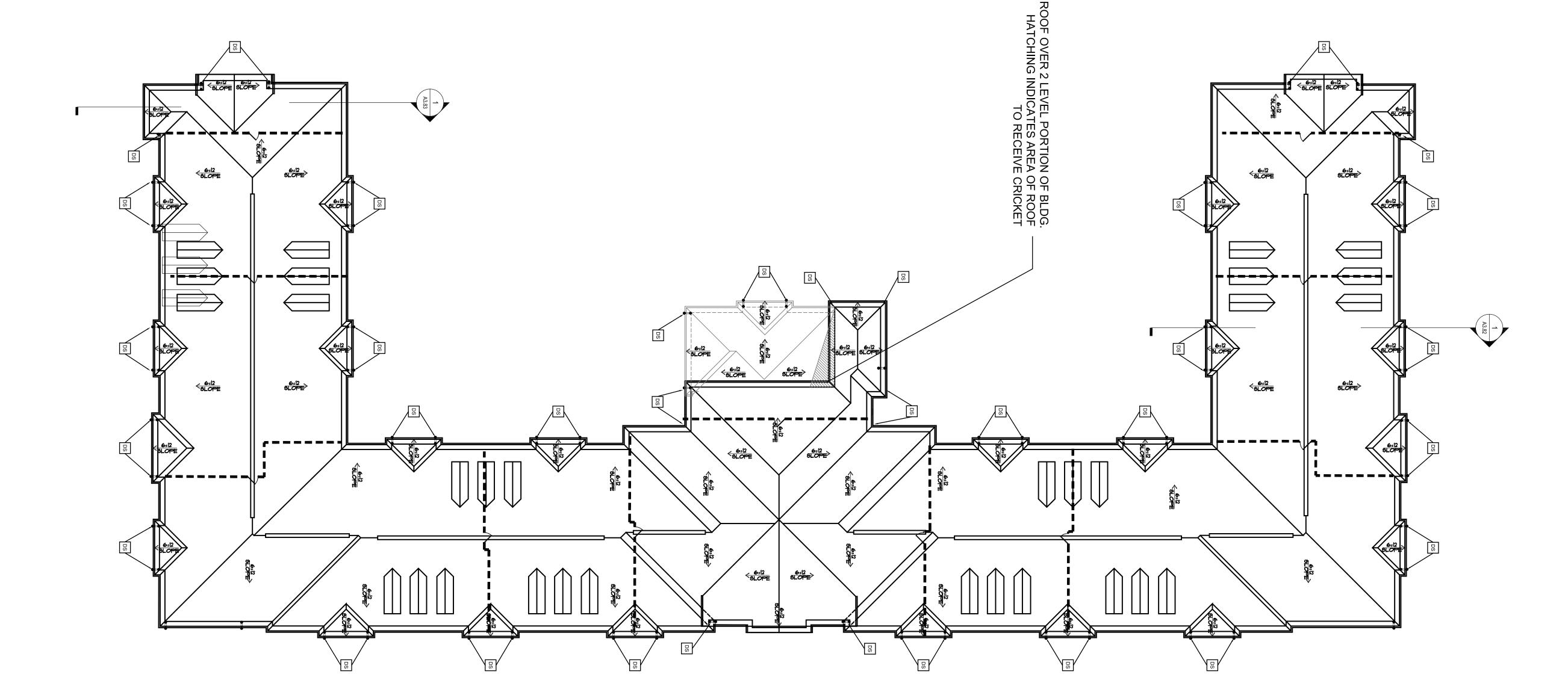
ROOF PLAN LEGEND

SLOPE

DS

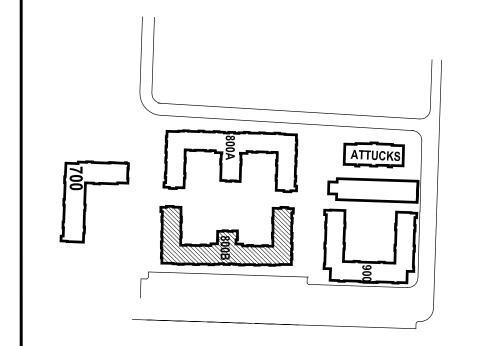
RELEASED FOR CONSTRUCTION.

Z: \	
ARCHO	
7/107	
082\1	
0_Doc	
cs\A1_	
_88bc	
∮wg P	
lotted	
: Jun	
26, 20	
018 -	
11:26	
am by	
stewr	



A1.88b ROOF PLAN

plan



SITE KEY

- ★ FOR ROOF FRAMING INFORMATION SEE STRUCTURAL DRAWINGS

- 7 PROVIDE CONTINUOUS VENTED "HARDI SOFFIT" AT EAVES, SEE SPECIFICATIONS FOR MORE INFO.

თ

DORMERS ARE CENTERED OVER TOP FLOOR WINDOWS OR EQUALLY SPACED BETWEEN WINDOWS UNLESS OTHERWISE NOTED.

С

VERIFY PENETRATION LOCATIONS WITH PLUMBING AND MECHANICAL DRAWINGS. ALL PENETRATIONS MUST COMPLY WITH UL DETAILS LOCATED WITHIN THIS SET.

4

PROVIDE HARDI SOFFIT AT BALCONIES, TYPICAL

ယ

ALL ROOF ASSEMBLIES ARE TO MEET R-30 MIN.

 \sim

VERIFY ALL MECHANICAL UNIT LOCATIONS WITH MECHANICAL DRAWINGS.

ROOF PLAN NOTES 1 PROVIDE VALLEY FLASHING WHERE ROOF PITCHES CHANGE & WHERE ROOF INTERSECTS VERTICAL SURFACES.

ROOF PLAN LEGEND

SLOPE

DS

 \setminus

		- DRAWINGS	ATION LOCATIONS AND MECHANICAL PENETRATIONS MUST DETAILS LOCATED S OR EQUALLY EN WINDOWS UNLESS ED. UUOUS VENTED AT EAVES, SEE FOR MORE INFO.	SE & WHER VERTICAL CAL UNIT HANICAL S ARE TO N	DTES T FLASHING WHERE	DRAFTSTOP W/ACCESS DOOR INDICATES DOWNSPOUT	INDICATES ROOF RIDGE VENT	INDICATES ROOF PITCH	
Grambing State UNIVERSITY Phase II Grambling , LA A RESIDENTIAL DEVELOPMENT BY DEVELOPMENT BY DE	This drawing, as an instrument of service, is and shall remain the property of the Architects and shall not be reproduced, published or used in any way without the permission of the Architect.			GEN. REVISION 08-09-07 PRE C COMMENTS 11-09-07 FIRE MARSHAL COMM. 12-05-07 OWNER REQUEST 01-14-08 GENERAL REVISIONS 01-17-08	Niles Bolton Associate One Buck 3060 Peachtr Suite 600 Atlanta, Geor 404-365-760 Fax 404-365	head Plaza ree Road, NW.			

RELEASED FOR CONSTRUCTION.